toby-wing.premium 1161

Model Code F5593

date of issue 15-07-19 revision 00 revision of 06-02-23 (the present replaces any previous versions)

Designer: centro studi interno

Structure: pinewood, multilayer and plywood covered with polyurethane foam covered with 100% polyester padding. Backrests and armrests rest on a metal mechanism*.

Spring system: elastic webbing

Seat Padding: seat cushions in ecological polyurethane foam covered

with 100% polyester layer

Back Padding: back cushions in fiber (synthetic fiberfill)

Arm Interior: armrests in ecological polyurethane foam covered with

100% polyester layer

Removability: not available

Sewing: leather coverings feasible with contrast stitching in the colors available; cuts and sewing vary on microfiber (or fabric) coverings.

Mechanisms: *the model is equipped with backrests and armrests that can be manually adjusted (except for version B37), so that the seat depth can be increased by 42 cm and the seat width can be increased by 25 cm per armrest side. The total depth of the model with backrests positioned outward is 141 cm, the opening range of the armrest positioned outward is 25 cm. Version AC7/AC8 is equipped only with n. 1 backrest that can be manually adjusted, all the backrests on version 043/044 can be manually adjusted.

Standard feet: metal PM2121, h. 17.5 cm, in satinized finish. Alternatively, it is possible to choose among the standard or "special" finishes available on the sample book. Some versions may be equipped with hidden feet with a supporting structural function.

Optional feet: upon request and with a price surcharge indicated on the pricelist, the model is available with transparent methacrylate optional feet (PM2122), h. 17.5 cm. Some versions may be equipped with hidden feet with a supporting structural function.

Optional versions: pillow (661), small square pillow (E67) and armrest pillow (683) in fiber (synthetic fiberfill). Comfort headrest element (F55) in polyurethane foam covered with 100% polyester layer, supported by a shiny metal structure.

Please note: for a better comfort experience, the use of versions pillow (661) and small square pillow (E67) on versions B37, AC7/AC8 is recommended.



Density of seat and back kg/cbm (±5%) (1)

Markets	Seat	Back
I	30 Medium	
D - NL - CH		
USA - California		
GB	37 fire retardant	
Others	30 Medium	

Note: when no values/contents are specified in the chart, please refer to 'Others' field/area.

(¹¹)Density: volume mass apparently determined on materials without any kind of covers and according to the UNI EN ISO 845 regulations. Indicated values refer to production averages; the Company reserves the right, if needed, to make changes to the declared technical characteristics. Before use, if its advisable to look at the SAFETY INFORMATION TECHNIQUE for info regarding use and protection of people and of the environment, in compliance with existing EEC regulations.

Coverings

•			
	suggested	not suggested	not possible
thick leathers	✓		
thin elastic leathers	✓		
natural leathers	✓		
fabric*	✓		
microfibre*	✓		
leather + split			✓
DeLuxe			✓
multi colour**			✓
multi-category**			✓
multi covering**			✓

Please note: for not removable models, only one colour fabric covers are available.

Components / Optional vers.





1161_F55

Feet



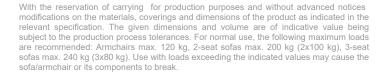




PM2121 PM2122

Ottoman







^{*} fabrics and microfibers are not available for the U.K. market

toby-wing. premium 1161



L Length - H Height - D Depth - SH Seat Height - SD Seat Depth Dimensions refer to maximum sizes of the version with closed mechanism (where available).













dimensions

version code

Description

L 208 H90 D113 SH44 SD58

3 seater

L 228 H90 D113 SH44 SD58

L 104 H90 D113 SH44 SD58 110

1 right arm facing chair L 104 H90 D113 SH44 SD58

1 left arm facing

L 114 H90 D113 SH44 SD58





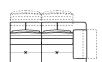
L 136 H90 D113 SH44 SD58

xl rhf chair









L 114 H90 D113 SH44 SD58

Ihf maxi chair



L 136 H90 D113 SH44 SD58

xl lhf chair



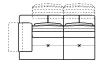
1right arm facing

L 174 H90 D113 SH44 SD58

1left arm facing 3



1 raf 3 str maxi













H90 D113 SH44 SD58

1 laf 3 str maxi



L 158 H90 D113 SH44 SD58 D40

armless 3-seater



L 119 H90 D113 SH44 SD58

mer.rgt fac.ter



mer.lft fac. term

L 188 H90 D113 SH44 SD58 606

mer.rgt fac.ter



L 104 H90 D153 SH44 SD98



L 188 H90 D113 SH44 SD58

3s no arm mer.lft

L 208 H90 D113 SH44 SD58

rhf mer.end maxi

arml.3-str

L 208 H90 D113 SH44 SD58

Ihf mer.end maxi chaise lon.rhf arml.3-str arm fac

L 104 H90 D153 SH44 SD98

chaise Ion.lhf arm fac



L 114 H90 D153 SH44 SD98

maxi chaise lon.rgt arm fac

fold following the dotted line



toby-wing. premium 1161



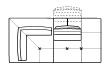
L Length - H Height - D Depth - SH Seat Height - SD Seat Depth Dimensions refer to maximum sizes of the version with closed mechanism (where available).



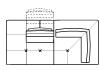








L 232



dimensions
version code
Description



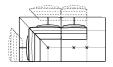


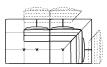
L 114 H90 D114 SH44 SD58 0 4 0 square corner

H90 D114 SH44 SD58 A C 7 rhf mer.ch.fix.back

L 232 H90 D114 SH44 SD58 A C 8 Ihf mer.ch.fix.back

sa.corn









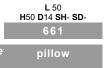


sq.corn



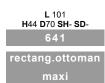














L 60 H22 D16 SH- SD-F 5 5

comfort headres