paride.premium 1119

Model Code F5557

date of issue 14-12-17 revision 00 revision of 11-11-21 (the present replaces any previous versions)

Designer: centro studi interno

Structure: pinewood, beech-wood, multilayer and plywood covered with

polyurethane foam.

Spring system: elastic webbing.

Seat Padding: seat cushions in polyurethane foam covered with 100%

dacron polyester padding.

Back Padding: back cushions in polyurethane foam covered with 100% dacron polyester padding.

dadron polyester padding.

Arm Interior: armrests in polyurethane foam covered with 100% dacron polyester padding.

Removability: not available.

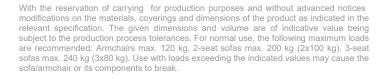
Sewing: leather covers feasible with contrast stitching in the colors available; cuts and sewing vary on microfiber (or fabric) covers. The model features a decorative stitch (embroidery stitch n° 1_1 ago/needle) on the cushions.

Mechanisms: the model is equipped with manual flip-up headrests on the backs. With lifted headrests, the seat depth increases by 17 cm, the total depth of the sofa reaches 108 cm and the headrest height increases by 31 cm. The model also features adjustable armrests. With armrests completely stretched outwards the length of the sofa increases by 12 cm per armrest side.

Standard feet: metal feet with standard ANTIQUE BRONZE finish, h 17 cm. Alternatively, it is possible to choose among the standard finishes enclosed in the sample book. The sample book also includes "special" finishes available with a price upcharge, subject to production approval. Some versions may be equipped with hidden feet with a supporting structural function.

Optional versions: "lumbar support" pillow (656) and "maxi lumbar support" pillow (P54) both with feather mix filling. For a better comfort experience, it is advisable to add on each back: kidneyrest (P54) on versions 300, 592/593, 601/602, P63/P64 and kidneyrest (656) on versions 240, 251/252, 410/420, 200, 210/220, 043/044, 040.

Please note: leather covers come in combination with Bonus, a soft, suede-effect microfiber fabric, placed on the backs inner sides and on one side of the kidneyrest pillows. The color of the Bonus fabric is not always identical to the color of the leather; it does however match with it ("tone-on-tone"). Alternatively customers may choose the desired color match and indicate their color choice on the order. The colors available for this article are shown in a designated Bonus' folder.







Density of seat and back kg/cbm (±5%) (1)

Markets	Seat	Back	
1	35 Medium	27	
D - NL - CH			
USA - California			
GB	37 fire retardant	27 fire retardant	
Others	35 Medium	27	

Note: when no values/contents are specified in the chart, please refer to 'Others' field/area.

(¹¹)Density: volume mass apparently determined on materials without any kind of covers and according to the UNI EN ISO 845 regulations. Indicated values refer to production averages; the Company reserves the right, if needed, to make changes to the declared technical characteristics. Before use, if its advisable to look at the SAFETY INFORMATION TECHNIQUE for info regarding use and protection of people and of the environment, in compliance with existing EEC regulations.

Coverings

•			
	suggested	not suggested	not possible
thick leathers	✓		
thin elastic leathers	✓		
natural leathers	✓		
fabric*	✓		
microfibre*	✓		
leather + split			✓
DeLuxe			✓
multi colour**			✓
multi-category**			✓
multi covering**			✓

Please note: for not removable models, only one colour fabric covers are available.

Components / Optional vers.



N.1_1AGO

Feet



Ottoman





^{*} fabrics and microfibers are not available for the U.K. market

paride. premium 1119



L Length - H Height - D Depth - SH Seat Height - SD Seat Depth Dimensions refer to maximum sizes of the version with closed mechanism (where available).









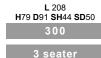




dimensions Description







210 1right arm facing

L 152 H79 D91 SH44 SD50

L 152 H79 D91 SH44 SD50 1left arm facing 2













L 172 H79 D91 SH44 SD50 right arm fac.2











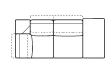












L 112 H79 D157 SH44 SD115 601 maxi chaise Ion.rgt arm fac

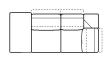








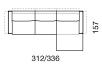














L 223 H79 **D**91 **SH**44 **SD**50

sq.cor.chr.sq.mer.le

L 89 H45 D58 SH- SDrectangular



L 50 H25 D11 SH- SDlumbar support



L 70 H25 D11 SH- SD-L -H- D- SH- SDmaxi lumbar 593 + 601 support



602 + 592

fold following the dotted line



paride. premium 1119



L Length - H Height - D Depth - SH Seat Height - SD Seat Depth Dimensions refer to maximum sizes of the version with closed mechanism (where available).

